

April 25, 2022

Stallings Town Hall 321 Stallings Government Center Stallings, NC 28104 704-821-8557

www.stallingsnc.org

#### **Town Council Agenda**

	Time	Item	Presenter	Action Requested/Next Step
	7:00 p.m.	Invocation	Wyatt Dunn,	NA
		Pledge of Allegiance	Mayor	
		Call the Meeting to Order		
	7:05 p.m.	Public Comment	Wyatt Dunn,	NA
			Mayor	
1.	7:15 p.m.	Agenda Approval	Wyatt Dunn,	Approve agenda as written.
			Mayor	(ADD, IF APPLICABLE: with changes as described by Mayor Dunn)
				Motion: I make the motion to:  1) Approve the Agenda as presented; or  2) Approve the Agenda with the following changes:
2.	7:17 p.m.	Stallings Park Christmas Tree	Ashley Platts, Director of Parks and Recreation	Direct staff on type of Christmas Tree to purchase
3.	7:30 p.m.	Stallings Streetscape Design Presentation	Max Hsiang,	Information and possible
			Planning Dir.	action
4.	8:00 p.m.	Electrical Vehicles Charging Stations	Steven Ayers,	Discussion and possible action
		Requesting Staff Research	Council Member	
5.	8:15 p.m.	FY2023 Budget Discussions	Alex Sewell,	Discussion and possible action
		Continuance from Special Meeting as necessary	Town Manager	
6.	9:15 p.m.	Adjournment	Wyatt Dunn,	Motion to adjourn
			Mayor	



To: Town Council

From: Ashley Platts, Parks & Recreation Director

Via: Alex Sewell, Town Manager

Date: April 19, 2022

RE: Christmas Tree Replacement - Tabled from 4-11-22

#### **Background**

In 2021, the Town's Christmas tree in Stallings Park suffered extensive damages that ended its usable lifespan a year earlier than anticipated. Town staff have worked with our holiday lighting vendor to bring two options for Council review.

#### **Tree Options**

- 1) Traditional sequoia tree replacement 24' (previous tree was 26')
  - \$26,539 single time purchase
  - \$2,500 single time installation of ornaments & existing topper
  - \$4352.49 ornamentation package (bi-annual cost)
  - \$5,374 recurring annual installation and storage cost
  - \$9500 Steel stand structure for tree single time purchase
  - \$48.265.29
- 2) Mosaic tree 30'
  - \$29,900 single time purchase
  - \$4,775 recurring annual installation and storage cost
  - \$34.675.00

#### **Staff Recommendation**

Staff recommend the Mosaic tree design to eliminate the potential for vandalism, damages, and ongoing maintenance costs related to individual branches of the Christmas tree in Stallings Park. Repairs to the tree in 2021 cost the Town over \$2,000 and then further damages led to the tree's usable lifespan ending earlier than it should have. The Mosaic tree eliminates the individual branches, does not allow for interior access of children, and reduces the annual recurring costs of décor for the department.

#### **Requested Action:**

- 1) Staff seeks Council's guidance on selecting a new Christmas tree for Stallings Park.
  - Option 1 or Option 2













## **TODAY'S AGENDA**

- 1. Streetscape types
- 2. Renderings
- 3. Hardscape material + site furnishings preliminary concepts
- 4. Street trees

1. Streetscape types

# Streetscape Plan Types:

Plan Type 1 - "Greenway" + "Greenway Against Building"

• Downtown Stallings Primary Corridor with Pedestrian and Greenway "Spine" Facilities

Plan Type 2 - "Typical"

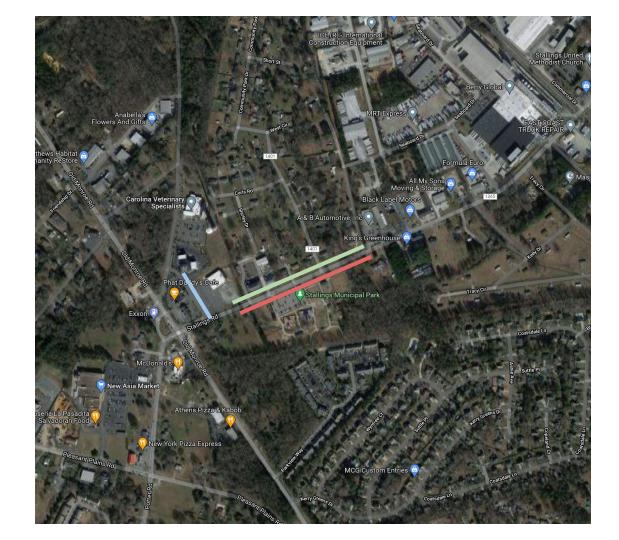
• Downtown Stallings Primary Corridor with Pedestrian-only Facilities

Plan Type 3 - "Narrow Side Street"

Secondary Road with Pedestrian-only Facilities

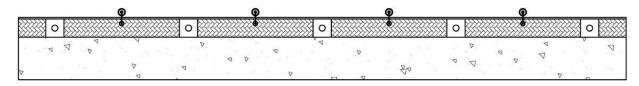
# **CONTEXT**

- Plan Type 1 "greenway"
- Plan Type 2 "typical"
- Plan Type 3 "narrow side street"

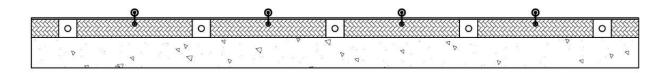


## PLAN TYPE OVERVIEW Section Bases

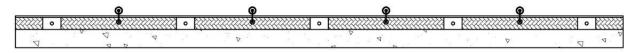
Plan Type 1 - "Greenway"



Plan Type 2 - "Typical"



Plan Type 3 - "Narrow Side Street"



#### Road Setback NCDOT Planting Guidelines

#### Minimum Small Trees and Shrub Setbacks - All Routes:

Posted Speed	Section	Description	Distance Clear Zone (setback)	
	Curb & Gutter	to foliage line of shrub		
. 25	Curb & Guller	to center of small tree	5'	
≤ 35 mph	Charildan	to foliage line of shrub 2'		
	Shoulder	to center of small tree	8'	
	Curb & Cuttor	to foliage line of shrub 6'		
. 25 45	Curb & Gutter	to center of small tree	8'	
>35 - 45	Shoulder	to foliage line of shrub	8'	
	Snoulder	to center of small tree	10'	
	Curb & Cutton	to foliage line of shrub 10'		
Greater than	Curb & Gutter	to center of small tree	20'	
45 mph	Chaulder	to foliage line of shrub	je line of shrub 15'	
	Shoulder	to center of small tree 20'		

- Setback distances are measured from the edge of travel way - if no lane marking then 11' lane
- Bike lanes and on street parking may be included in buffer setback measurements
- Vertical clearance is 16' above streets and 7' above sidewalks
- 4" Diameter or larger is considered a large tree
- 40' recommended spacing between large trees
- Plants in setback zone cannot exceed 2' in height

#### Minimum Large Tree Setbacks - Municipal and Local Roads:

URBAN / SUBURBAN			RURAL		
Posted Speed	Urban Street Type	Clear Zone (setback)	Posted Speed	Rural Street Type	Clear Zone (setback)
≤ 25 mph	Main Street, Avenue, Boulevard	8'	<u>&lt;</u> 25 mph	Village Main Street	8'
>25 - 35 mph	Avenue, Boulevard	10'	>25 - 35 mph	Avenue, Boulevard, Rural Road	14'
>35 - 45 mph	Boulevard, Parkway	12'	>35 - 45 mph	Boulevard Parkway, Rural Road	20'
> 45 mph	Parkway	30′	> 45 mph	Parkway, Rural Road	30'



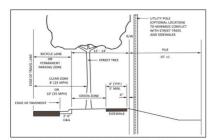
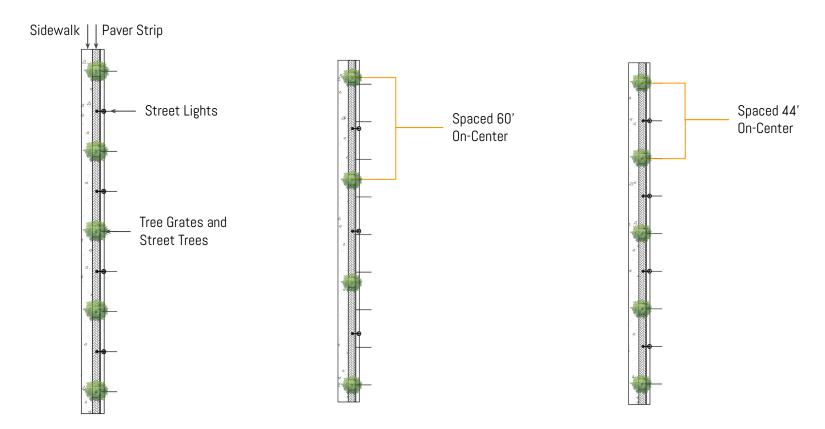


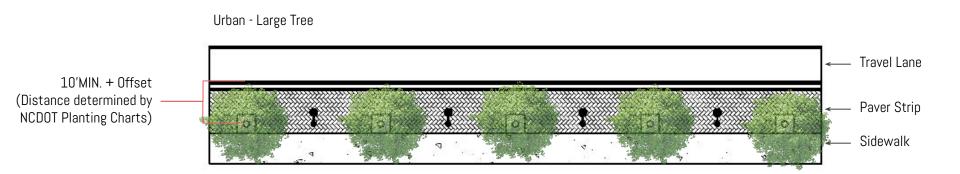
Figure 1 Recommended Green Zone and Sidewalk Zone (Complete Streets Planning and Design Guide)

# On-Street Parking Spacing Comparison



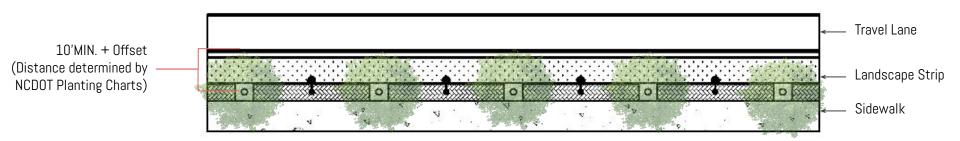
## **DOWNTOWN CORE FORM**

**Road Offset Solution** 

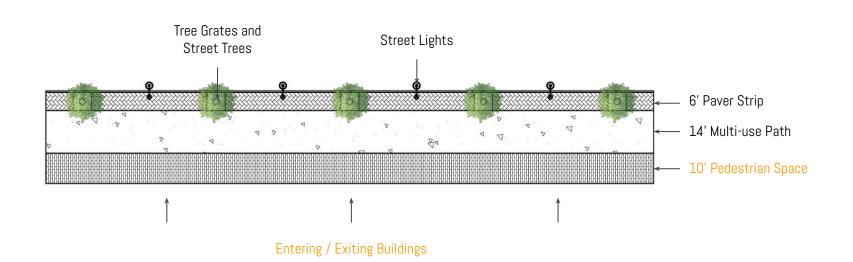


## LANDSCAPE FORM

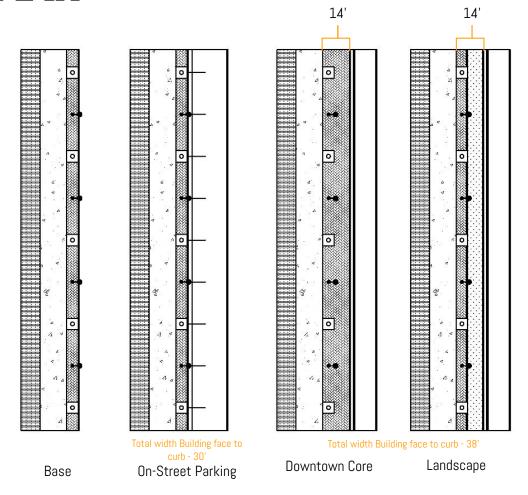
**Road Offset Solutions** 



- Bike and Pedestrian
- 14' wide multi-use path
- 6' wide paver strip
- 10' wide pedestrian space adjacent to commercial space



## PLAN TYPE 1A Edge Condition Comparison



#### "Greenway Against Building"

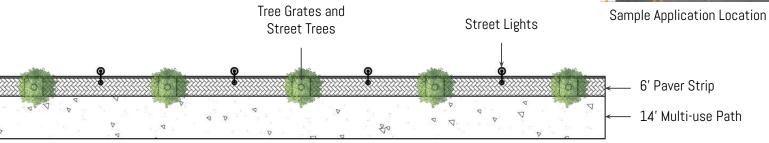


# PLAN TYPE 1B

Downtown Stallings Primary Corridor with Pedestrian and Greenway "Spine" Facilities

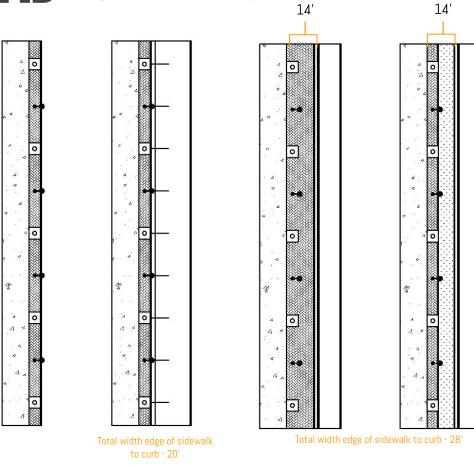
- Bike and Pedestrian
- 14' wide multi-use path
- 6' wide paver strip





## PLAN TYPE 1B

**Edge Condition Comparison** 



Base On-Street Parking

Downtown Core

Landscape

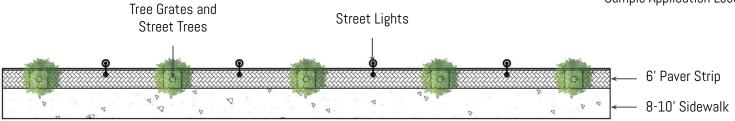
## PLAN TYPE 2

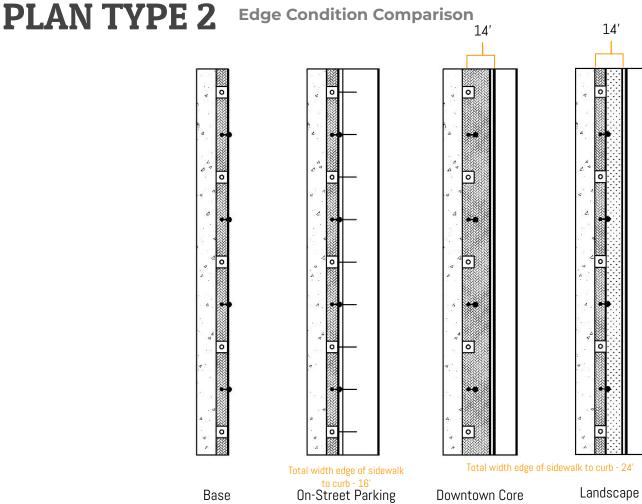
Downtown Stallings Primary Corridor with Pedestrian-only Facilities

- Pedestrian-only
- 8-10' wide sidewalk
- 6' wide paver strip



Sample Application Location





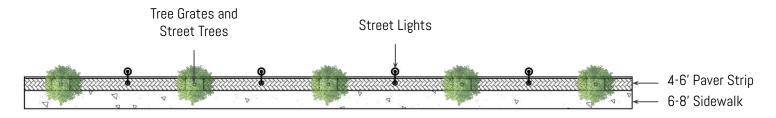
## PLAN TYPE 3

Secondary Road with Pedestrian-only Facilities

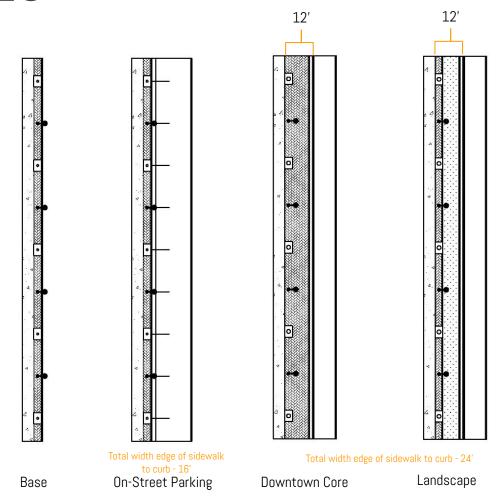
- Pedestrian-only
- 6-8' wide sidewalk
- 4-6' wide paver strip



Sample Application Location



## PLAN TYPE 3 Edge Condition Comparison



#### **TYPE**

1A:	1B:	2:	3:
Greenway Against Building	Greenway	Typical	Narrow side street

Is this section of steetsape park of the greenway? If yes, use Type 1. If not, use Type 2 or 3.

If it is a greenway section, does the greenway run in front of commercial space? If yes, use Type 1A. If no, then use Type 1B.

If not a greenway section, how much space from edge of curb to edge of construction buffer? If 14' or greater use Type 2. If less than 14', use Type 3.

#### **SUBTYPE**

Landscape On-Street Parking	Downtown Core
-----------------------------	---------------

Is on-street parking feasible? If yes, use On-street Parking Form. If not, see next question.

Is this section of streetscape located in the "Downtown Core"? If yes, use Downtown Core Form. If not, use Landscape Form. (Exact amount of offset determined by road speed and location.)

#### STREET TREES

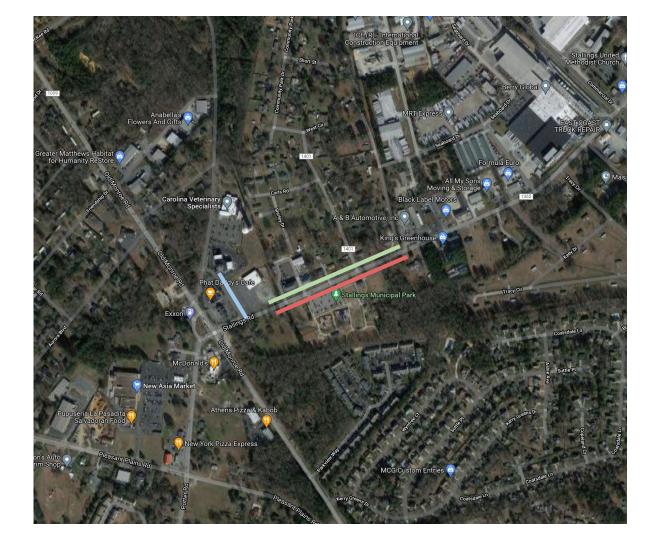
Utility Lines	No Overhead Obstructions
---------------	--------------------------

Are there power/utility lines in the streetscape section? If yes, only use trees approved for under power lines. (See Tree Type Section.)

2. Renderings

# **RENDERINGS**

- Rendering 1
- Rendering 1
- Rendering 2



# **RENDERING 1**

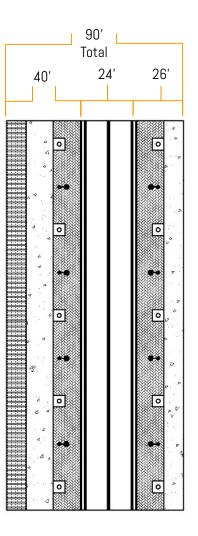
#### **Stallings Road Existing Conditions**



# **RENDERING 1**

#### **Downtown Core Along Stallings Rd**





# **RENDERING 2** Extension Road Existing Conditions

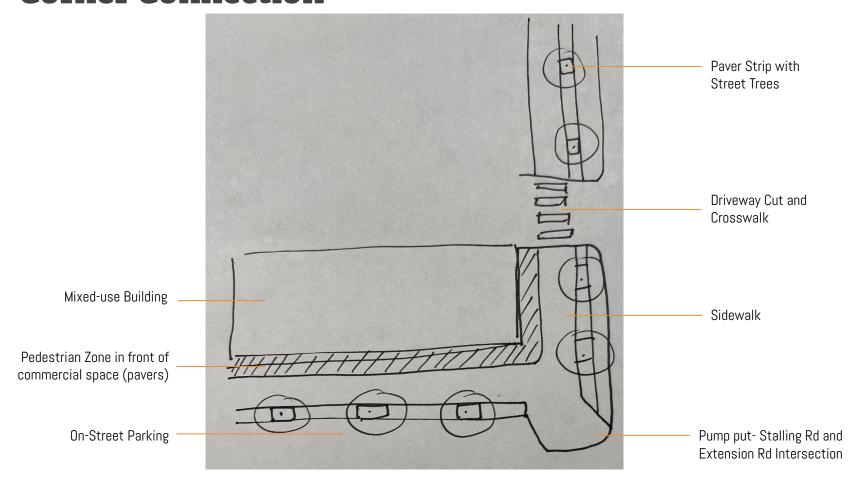


# **RENDERING 2** Extension Road with Streetscape



## Corner Connection \*

\*For reference not construction detail



Hardscape Material + Site Furnishings





# **PAVING MATERIALS**



	Belgard Moduline
Pattern	Running Bond Field + Opposite Running Bond Band
Colors	Linen
Sizes	3"x12", 6"x12", 4"x18"
Cost Estimate	\$3.65 from manufacturer

# **BENCH**





	Keystone Ridge Designs Breakwater	Landscape Forms Palisade
Material	Powder-coated steel. Full range of colors selection or the option for customization. plaques	Wood - 3 finish colors
Cost Estimate	6' bench = \$1,455	6' = \$2810 8' =\$3270
Color	Chocolate CHOCOLATE + RAL 8028	Thermally Modified Ash  Domestically Sourced Thermally Modified Ash

### **BIKE RACK**



	Victor Stanley Freesia			
Material	Bronze			
Cost Estimate	\$347 (\$427 with cross bar)			

### TRASH RECEPTACLE



	Landscape Forms Chase Park Litter				
Color/Fin ish	Full range of colors and finishes				
Cost Estimate	\$1820				
Color	Nutmeg				

### TREE GRATE



	Iron Age Designs Rain			
Material/Finish	Cast Iron with Baked-on-Oil			
Sizes	4'x4', 4'x6', and in production 6'x6'			
Cost Estimate	\$1000-2000 + \$300-400 for frames			







thermally modified ash



chocolate



nutmeg




bronze

#### **LIGHTING** Duke Energy Sanibel Fixture LED





- Attachment options for banners or hanging baskets
- Streetlights are to be placed base on center in-line with the street trees and with the light pointing out towards the road



### **Bollards**



	MaxiForce Bollards			
Color/Finish	Roman Bronze Matte			
Cost Estimate	\$860-925 (base mount dependent)			

## Signage: Greenway Sign





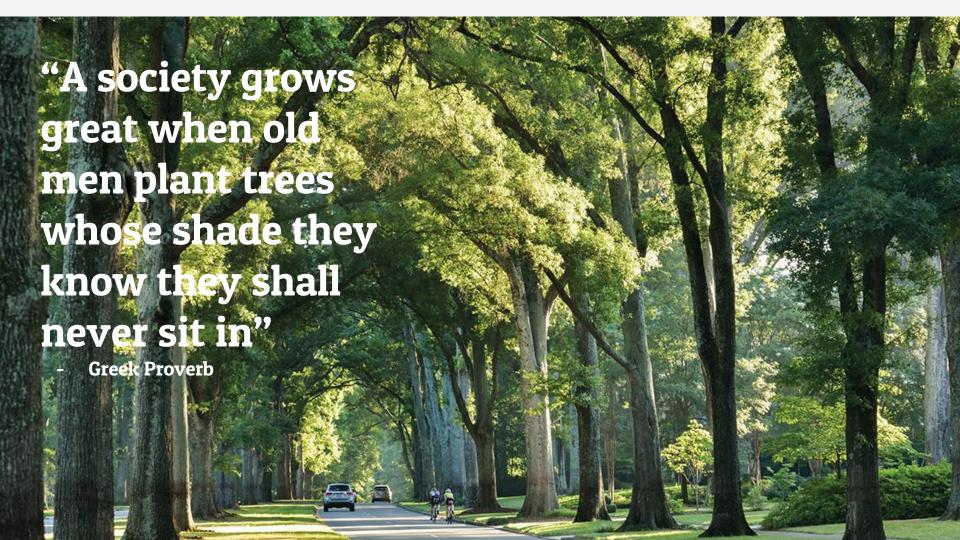
### Signage: Future Gateway Sign



**GATEWAY RENDERED ELEVATION** 

SCALE : NTS

4. Street trees



#### **SETTING STREET TREES UP FOR SUCCESS**

Proactive investment to reduce future sidewalk repair and tree loss costs

- Soil Cell Pavement Support System protect soil volumes from compaction
- Tree pit size / soil volume 300 - 1,000 cubic feet depending on tree size
- Investment per tree \$6,000 - \$8,000 including soil pavement support system, tree grate, and tree



#### **HOW STREET TREE LONGEVITY BENEFITS STALLINGS**

**air pollution mitigation** reducing particulate matter concentration by 15-20%.

**carbon reduction** for every 10% increase in urban tree canopy, carbon is reduced by 3-7%.

**heat island reduction** reduces pavement temperature by 10 degrees

energy cost reduction Trees can save up to 10% of energy consumption through their moderation of local climate

#### **60' Spacing Trees**

- All are considered a "Large Tree" by NCDOT because trunk caliper exceeds 4" diameter
- Not suitable for planting beneath power lines due to height













Common Name	Black Oak	Southern Red Oak	White Oak	Tulip Poplar	American Hackberry	Sugarberry
Scientific Name	Quercus coccinea	Quercus falcata	Quercus alba	Liriodendron tulipifera	Celtis occidentalis	Celtis laevigata
Height	50 - 80 ft.	70 - 80 ft.	50 - 135 ft.	65 - 90 ft.	40 - 100 ft.	50 - 70 ft.
Width	45 - 78 ft.	60 - 70 ft.	50 - 80 ft.	45 - 60 ft.	40 - 60 ft.	30 - 60 ft.
Why This Tree	Yellow fall color Drought tolerant High wildlife value Native	Red fall color Drought tolerant High wildlife value Native	Burgundy fall color Drought tolerant High wildlife value Native	Yellow fall color Suited for moist conditions High wildlife value Native	Performs well under adverse conditions Native Flowers > small fruit	Wide soil tolerance, Native Tolerant of soil compaction + urban conditions Flowers > small fruit

#### **44' Spacing Trees**



Not suitable for planting beneath power lines due to height















Common Name	Zelkova	Yellowwood	European Hornbeam	Kentucky Coffee Tree	Willow Oak	Red Maple	Shumard Oak
Scientific Name	Zelkova serrata 'Green Vase'	Cladrastis kentukea	Carpinus betulus	Gymnocladus dioicus	Quercus phellos	Acer rubrum	Quercus shumardii
Height	60 - 80 ft.	30 - 50 ft.	40 - 60 ft.	60 - 75 ft.	50 - 80 ft.	40 - 120 ft.	50 - 70 ft.
Width	40 - 50 ft.	30 - 50 ft.	30 - 40 ft.	40 - 50 ft.	30 - 40 ft.	30 - 50 ft.	30 - 40 ft.
Why This Tree	Resistance to Dutch elm disease Drought tolerant Easy leaf cleanup in fall	White flowers > Dry seed pods High wildlife value Native	Suited for narrow planting strips	Wide soil tolerance, Drought tolerant White flower > dry seed pods Native	The "Myers Park tree" Yellow fall color High wildlife value Native	Red fall color Wide soil tolerance Native	Red fall color Drought tolerant High wildlife value Native

# Trees for use under power lines 25'-44' Spacing

 All are considered a "Large Tree" by NCDOT because trunk caliper can exceed 4" diameter











Common Name	Eastern Redbud	Japanese Flowering Cherry	American Hornbeam	Fringe Tree	Green Hawthorne
Scientific Name	Cercis canadensis	Prunus x yedoensis	Carpinus caroliniana	Chionanthus retusus	Crataegus viridis 'Winter King'
Height	20 - 30 ft.	25 - 30 ft.	20 - 30 ft.	15 - 25 ft.	20 - 35 ft.
Width	25 - 35 ft.	20 - 35 ft.	20 - 35 ft.	10 - 20 ft.	20 - 35 ft.
Why This Tree	Pink flowers > dry seed pods Native, high wildlife value Suited to moist soils	Pink flowers > small fruit	Native, tolerates flooding and shade White flowers > dry seed pods	Wide soil tolerance White flowers > small fruit	"Ballantyne Tree", largely spineless, Wide soil tolerance, White flowers > small, attractive fruit

> Wrap Up